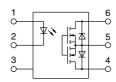


DIP6-pin type featuring high sensitivity

PhotoMOS® HS 1 Form A (AQV234)



mm inch



RoHS compliant

FEATURES

1. High sensitivity

LED operate current: Typ. 0.31mA Recommended LED input current: 2mA

- 2. Low-level off state leakage current of max. 1 μA
- 3. Controls low-level analog signals
 PhotoMOS feature extremely low closedcircuit offset voltage to enable control of
 low-level analog signals without
 distortion.

TYPICAL APPLICATIONS

- **1. High-speed inspection machines** Scanner, IC checker, Board tester, etc.
- 2. Telephone and data communication equipment
- 3. Battery operating equipment

TYPES

	Output rating*				Par				
			Doelsono	Through hole terminal Surface-mount terminal				Packing quantity	
	Lood Lood	Lood	Load current	Tube packing style		Tape and reel packing style			
	Load voltage					Picked from the 1/2/3-pin side	Picked from the 4/5/6-pin side	Tube	Tape and reel
AC/DC dual use	400 V	120 mA	DIP6-pin	AQV234	AQV234A	AQV234AX	AQV234AZ	1 tube contains: 50 pcs. 1 batch contains: 500 pcs.	1,000 pcs.

^{*}Indicate the peak AC and DC values.

Note: The surface mount terminal indicator "A" and the packing style indicator "X" or "Z" are not marked on the device.

RATING

1. Absolute maximum ratings (Ambient temperature: 25°C 77°F)

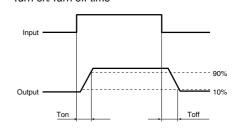
Item		Symbol	Type of connection	AQV234(A)	Remarks	
Input	LED forward current	lF		50 mA		
	LED reverse voltage	VR		5 V		
	Peak forward current	IFP] \ [1 A	f = 100 Hz, Duty factor = 0.1%	
	Power dissipation	Pin		75 mW		
Output	Load voltage (Peak AC)	VL	1	400 V		
			Α	0.12 A	A B AO BO	
	Continuous load current	lı.	В	0.13 A	A connection: Peak AC, DC B. C connection: DC	
			С	0.15 A	B, C confidence BC	
	Peak load current	Ipeak		0.3 A	A connection: 100 ms (1 shot), V _L = DC	
	Power dissipation	Pout] \	500 mW		
Total power dissipation		Рт] \	550 mW		
I/O isolation voltage		Viso] \	1,500 Vrms		
Ambient temperature	Operating	Topr] \	-40 to +85°C -40 to +185°F	(Non-icing at low temperatures)	
	Storage	T _{stg}		-40 to +100°C −40 to +212°F		

-1-

2. Electrical characteristics (Ambient temperature: 25°C 77°F)

Item				Type of connection	AQV234(A)	Condition	
Input	LED energies surrent	Typical	Fon		0.31 mA	ΔI _F /Δt ≧ 100 μA/s	
	LED operate current	Maximum		_	0.5 mA	I∟ = Max.	
	LED turn off current	Minimum	I Foff	_	0.1 mA	ΔI _F /Δt ≧ 100 μA/s	
	LED turn on current	Typical			0.29 mA	I∟ = Max.	
	LED dropout voltage	Typical	VF		1.25 V (1.1 V at I _F = 2 mA)	IF = 50 mA	
	LED dropout voltage	Maximum	VF	_	1.5 V		
		Typical		Α	30 Ω	I _F = 2 mA, I _L = Max.	
	On resistance	Maximum	Ron		50 Ω	Within 1 s	
		Typical	Ron	В	22.5 Ω	I _F = 2 mA, I _L = Max.	
Output		Maximum			25 Ω	Within 1 s	
		Typical	Ron	С	11.3 Ω	I _F = 2 mA, I _L = Max.	
		Maximum			12.5 Ω	Within 1 s	
	Off state leakage current	Maximum	Leak	_	1 μΑ	I _F = 0 mA, V _L = Max.	
	Turn on time*	Typical	Ton		0.89 ms	I _F = 2 mA	
	Turn on time	Maximum		_	2 ms	I∟ = Max.	
	Turn off time*	Typical	Toff		0.22 ms	I _F = 2 mA	
Transistor characteristics	Turri on time	Maximum	loff		1 ms	IL = Max.	
	L/O consoitance	Typical	Ciso		0.8 pF	f = 1 MHz	
	I/O capacitance	Maximum	- Ciso	_	1.5 pF	V _B = 0 V	
	Initial I/O isolation resistance	Minimum	Riso	_	1,000 MΩ	500 V DC	

*Turn on/Turn off time



3. Recommended operating conditions (Ambient temperature: 25°C 77°F)

Please use under recommended operating conditions to obtain expected characteristics.

	Item	Symbol	Min.	Max.	Unit
	LED current	lF	2	30	mA
AQV234(A)	Load voltage (Peak AC)	VL	_	320	V
AQV234(A)	Continuous load current (A connection)	l.	_	0.12	Α

■ These products are not designed for automotive use.

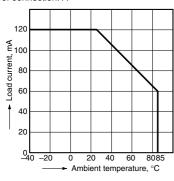
If you are considering to use these products for automotive applications, please contact your local Panasonic Corporation technical representative.

REFERENCE DATA

1. Load current vs. ambient temperature characteristics

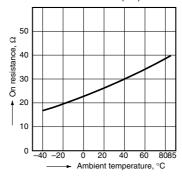
Allowable ambient temperature: $-40 \text{ to } +85^{\circ}\text{C}$ $-40 \text{ to } +185^{\circ}\text{F}$

Type of connection: A



2. On resistance vs. ambient temperature characteristics

Measured portion: between terminals 4 and 6; LED current: 2 mA; Load voltage: 400 V (DC); Continuous load current: 120 mA (DC)



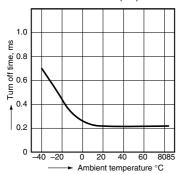
3. Turn on time vs. ambient temperature characteristics

LED current: 2 mA; Load voltage: 400 V (DC); Continuous load current: 120 mA (DC)

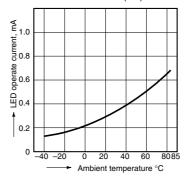
> 2.5 © 2.0 E 1.5 1.0 0.5 0.5 Ambient temperature °C

4. Turn off time vs. ambient temperature characteristics

LED current: 2 mA; Load voltage: 400 V (DC); Continuous load current: 120 mA (DC)

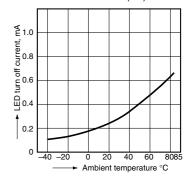


5. LED operate current vs. ambient temperature characteristics Load voltage: 400 V (DC); Continuous load current: 120 mA (DC)

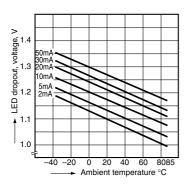


6. LED turn off current vs. ambient temperature characteristics

Load voltage: 400 V (DC); Continuous load current: 120 mA (DC)

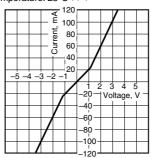


7. LED dropout voltage vs. ambient temperature characteristics LED current: 2 to 50 mA



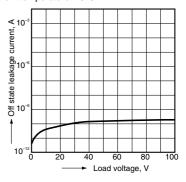
8. Current vs. voltage characteristics of output at MOS portion

Measured portion: between terminals 4 and 6; Ambient temperature: 25°C 77°F



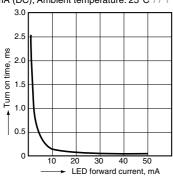
9. Off state leakage current vs. load voltage characteristics

Measured portion: between terminals 4 and 6; Ambient temperature: 25°C 77°F



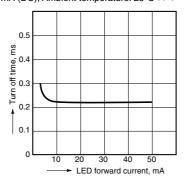
10. Turn on time vs. LED forward current characteristics

Measured portion: between terminals 4 and 6: Load voltage: 400 V (DC); Continuous load current: 120 mA (DC); Ambient temperature: 25°C 77°F



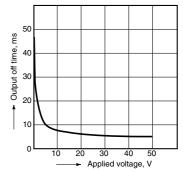
11. Turn off time vs. LED forward current characteristics

Measured portion: between terminals 4 and 6: Load voltage: 400 V (DC); Continuous load current: 120 mA (DC); Ambient temperature: 25°C 77°F



12. Output capacitance vs. applied voltage characteristics

Measured portion: between terminals 4 and 6; Frequency: 1 MHz; Ambient temperature: 25°C 77°F



"PhotoMOS", "PhotoMOS" and "PHOTOMOS" are registered trademarks of Panasonic Corporation.
*Recognized in Japan, the United States, all member states of European Union and other countries.

Please contact

Panasonic Corporation Electromechanical Control Business Division

■ 1006, Oaza Kadoma, Kadoma-shi, Osaka 571-8506, Japan industrial.panasonic.com/ac/e/



©Panasonic Corporation 2017

Mouser Electronics

Authorized Distributor

Click to View Pricing, Inventory, Delivery & Lifecycle Information:

Panasonic:

AQV234 AQV234A