



Single Pole OptoMOS® Relay with Bi-directional Transient Protection

Parameters	Ratings	Units
Blocking Voltage	350	V _P
Load Current	100	$\rm mA_{\rm rms}$ / $\rm mA_{\rm DC}$
On-Resistance (max)	35	Ω
LED Current to Operate	1	mA

Transient Protection Characteristics

Peak Pulse Power	V _{WM}
600W	40.2V

Features

- Meets Requirements of EN50130-4 (Installation Class 3)
- 3750V_{rms} Input/Output Isolation
- 100% Solid State
- Low Drive Power Requirements (TTL/CMOS Compatible)
- · No Moving Parts
- · High Reliability
- · Arc-Free With No Snubbing Circuits
- No EMI/RFI Generation
- Machine Insertable, Wave Solderable

Applications

- Security
- Sensor Circuitry
- Instrumentation
- Multiplexers
- Data Acquisition
- Electronic Switching
- I/O Subsystems
- Aerospace
- Industrial Controls

Description

The CPC1335 is a single-pole, normally open (1-Form-A) solid state relay with bi-directional transient voltage suppressor (TVS) relay protection, which is designed to meet the requirements of EN50130-4 (installation class 3).

The relay output is constructed with efficient MOSFET switches that use IXYS Integrated Circuits Division's patented OptoMOS architecture. The input, a highly efficient GaAIAS infrared LED, controls the optically coupled output.

The CPC1335 is available in an 8-pin, space-saving surface-mount package.

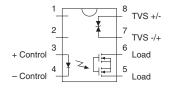
Approvals

- UL Certified Component: File E76270
- CSA Certified Component: Certificate 1172007
- EN/IEC 60950-1 Certified Component: TUV Certificate B 10 05 49410 006

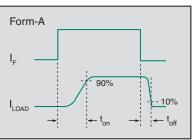
Ordering Information

Part #	Description		
CPC1335P	8-Pin Flatpack (50/Tube)		
CPC1335PTR	8-Pin Flatpack (1000/Reel)		

Pin Configuration



Switching Characteristics of Normally Open Devices











Absolute Maximum Ratings @ 25°C

Parameter	Ratings	Units
SSR Output Blocking Voltage	350	V_P
TVS Working Voltage, Maximum (V _{WM})	40.2	V
Reverse Input Voltage	5	V
Input Control Current	50	mA
Peak (10ms)	1	Α
Input Power Dissipation ¹	150	mW
SSR Output Power Dissipation ²	400	mW
TVS Peak Pulse Power (P _{PP})	600	W
(I _{PP} =9.3A, 10/1000μs pulse)		
Isolation Voltage, Input to Output	3750	V _{rms}
Operating Temperature	-40 to +85	°C
Storage Temperature	-40 to +125	°C

Absolute Maximum Ratings are stress ratings. Stresses in excess of these ratings can cause permanent damage to the device. Functional operation of the device at conditions beyond those indicated in the operational sections of this data sheet is not implied.

Electrical Characteristics @ 25°C

Parameters	Conditions	Symbol	Min	Тур	Max	Units
Output Characteristics						
Load Current						
Continuous 1	I _F =2mA	I _L	-	-	100	mA_{rms} / mA_{DC}
Peak	t=10ms	I _{LPK}	-	-	±350	mA _P
On-resistance ²	I _L =100mA	R _{ON}	-	25	35	Ω
Off-State Leakage Current	V _L =350V _P	I _{LEAK}	-	-	1	μΑ
Switching Speeds						
Turn-On	1 0m / \ 10\/	t _{on}	-	-	10	
Turn-Off	I _F =2mA, V _L =10V	t _{off}	-	-	10	ms
Output Capacitance	V _L =50V, f=1MHz	C _{OUT}	-	40	-	pF
Input Characteristics				I		
Input Control Current to Activate ³	I _L =100mA	I _F	-	-	1	mA
Input Voltage Drop	I _F =5mA	V_{F}	0.9	1.2	1.4	V
Reverse Input Current	V _R =5V	I _R	-	-	10	μΑ
Common Characteristics		1		ı		1
Input to Output Capacitance	-	C _{I/O}	-	3	-	pF

 $^{^{\}rm 1}$ Load current derates linearly from 100mA @ 25°C to 70ma @ 85°C

Electrical Characteristics: TVS

Parameters	Conditions	Symbol	Min	Тур	Max	Units
Output Characteristics @ 25°C						
Clamping Voltage	I _{PP} =9.3A	V _C	-	-	66.5	V
Reverse Breakdown Voltage	I=1mA	V_{BR}	44.4	-	-	V
Reverse Leakage Current	V _{WM} =40.2V	IL	-	-	5	μΑ

¹ Derate linearly 1.33 mW / °C

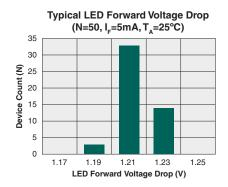
² Derate linearly 6.67 mW / °C

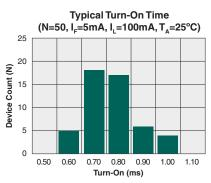
² Measurement taken within 1 second of on-time

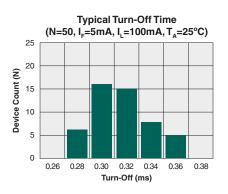
³ For applications requiring high temperature operation (greater than 60°C) a minimum LED drive current of 3mA is recommended.

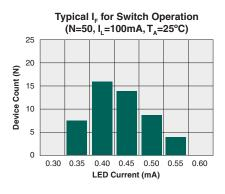


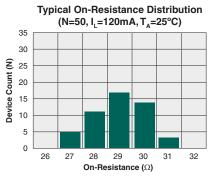
PERFORMANCE DATA*

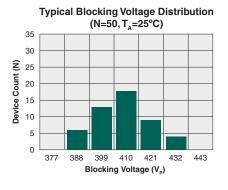


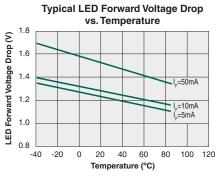


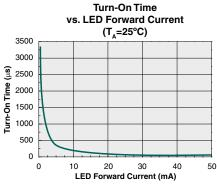


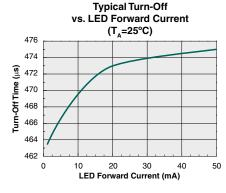


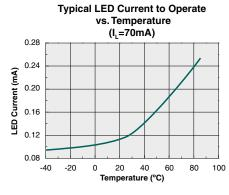


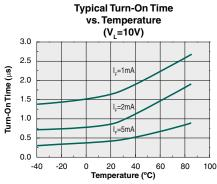


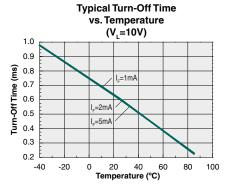








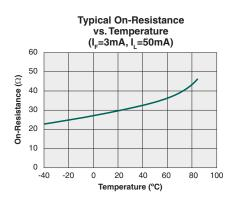


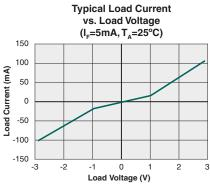


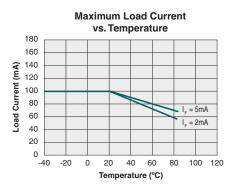
^{*}The Performance data shown in the graphs above is typical of device performance. For guaranteed parameters not indicated in the written specifications, please contact our application department.

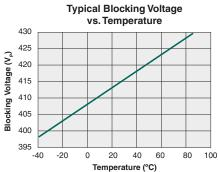


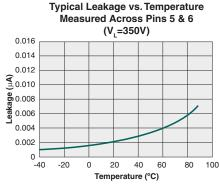
PERFORMANCE DATA*

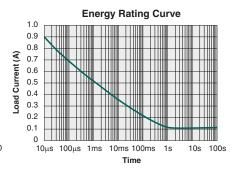


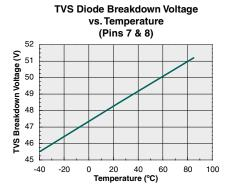




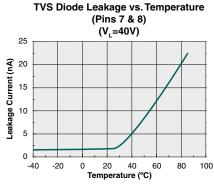


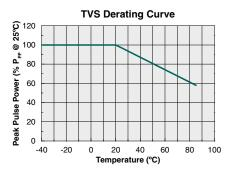


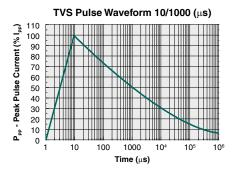




4







^{*}The Performance data shown in the graphs above is typical of device performance. For guaranteed parameters not indicated in the written specifications, please contact our application department.



Manufacturing Information

Moisture Sensitivity

All plastic encapsulated semiconductor packages are susceptible to moisture ingression. IXYS Integrated Circuits Division classified all of its plastic encapsulated devices for moisture sensitivity according to the latest version of the joint industry standard, IPC/JEDEC J-STD-020, in force at the time of product evaluation. We test all of our products to the maximum conditions set forth in the standard, and guarantee proper operation of our devices when handled according to the limitations and information in that standard as well as to any limitations set forth in the information or standards referenced below.

Failure to adhere to the warnings or limitations as established by the listed specifications could result in reduced product performance, reduction of operable life, and/or reduction of overall reliability.

This product carries a **Moisture Sensitivity Level (MSL) rating** as shown below, and should be handled according to the requirements of the latest version of the joint industry standard **IPC/JEDEC J-STD-033**.

Device	Moisture Sensitivity Level (MSL) Rating		
CPC1335P	MSL 1		

ESD Sensitivity



This product is ESD Sensitive, and should be handled according to the industry standard JESD-625.

Reflow Profile

This product has a maximum body temperature and time rating as shown below. All other guidelines of **J-STD-020** must be observed.

Device	Maximum Temperature x Time		
CPC1335P	260°C for 30 seconds		

Board Wash

IXYS Integrated Circuits Division recommends the use of no-clean flux formulations. However, board washing to remove flux residue is acceptable. Since IXYS Integrated Circuits Division employs the use of silicone coating as an optical waveguide in many of its optically isolated products, the use of a short drying bake could be necessary if a wash is used after solder reflow processes. Chlorine- or Fluorine-based solvents or fluxes should not be used. Cleaning methods that employ ultrasonic energy should not be used.



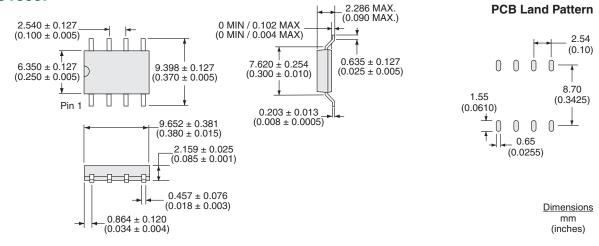




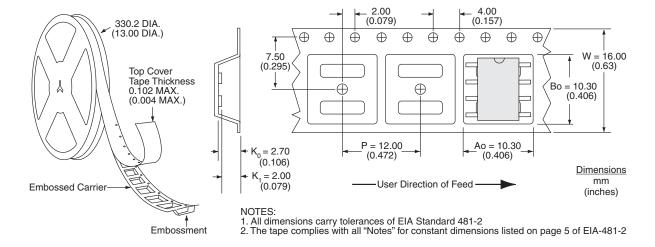


MECHANICAL DIMENSIONS

CPC1335P



CPC1335PTR Tape & Reel



For additional information please visit our website at: www.ixysic.com

IXYS Integrated Circuits Division makes no representations or warranties with respect to the accuracy or completeness of the contents of this publication and reserves the right to make changes to specifications and product descriptions at any time without notice. Neither circuit patent licenses nor indemnity are expressed or implied. Except as set forth in IXYS Integrated Circuits Division's Standard Terms and Conditions of Sale, IXYS Integrated Circuits Division assumes no liability whatsoever, and disclaims any express or implied warranty, relating to its products including, but not limited to, the implied warranty of merchantability, fitness for a particular purpose, or infringement of any intellectual property right.

The products described in this document are not designed, intended, authorized or warranted for use as components in systems intended for surgical implant into the body, or in other applications intended to support or sustain life, or where malfunction of IXYS Integrated Circuits Division's product may result in direct physical harm, injury, or death to a person or severe property or environmental damage. IXYS Integrated Circuits Division reserves the right to discontinue or make changes to its products at any time without notice.

Mouser Electronics

Authorized Distributor

Click to View Pricing, Inventory, Delivery & Lifecycle Information:

IXYS:

CPC1335PTR CPC1335P